


State of Palestine Ministry of Education & Higher Education



Units	Page
1	2
2	6
3	10
4	15

Blended Learing Module 1


يستخدم المعلم سجلات الأداء في جميع الفترات.

	Talking, listening , reading and writing some words about yourself, finding out about other people					
	Talking, listening, reading and writing some words your house and saying what someone is doing /not doing					
Part 1 (1 -4)	Talking, listening , reading and writing some words about items in a house					
	Saying who things belong to					
	Talking, listening , reading and writing some words about quantities					
	Buying things in a shop					

A new friend

Period 1

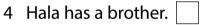
Read. Listen and write / .



- Hala is from Nablus. 1
- Fiona is from London. 2

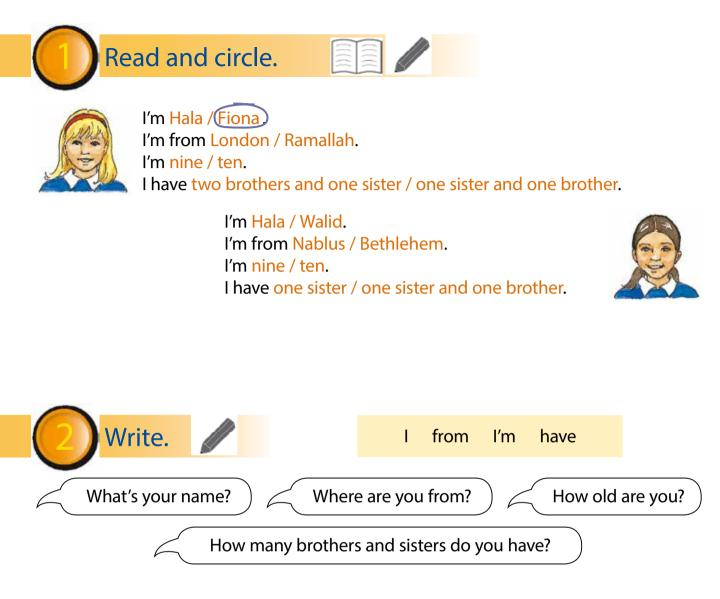
Say.

The girls are 10. 3

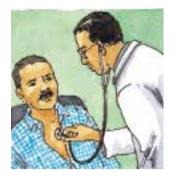


5 Fiona has a sister and a brother.





Listen and write.









uncle

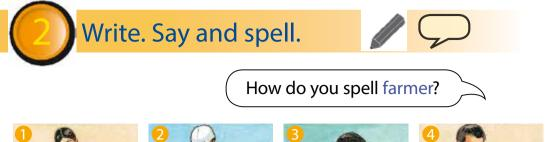
aunt

mum

dad

Bethlehem London Nablus Oxford teacher housewife doctor engineer

	What's his name? What's her name?	What does he do? What does she do?	Where's he from? Where's she from?
Hala's uncle			
Hala's aunt			
Fiona's mum			
Fiona's dad			





a farmer b nurse c teacher d engineer e policeman f housewife g dentist h driver i doctor













reenegin engineer



fewisehou



revird



tordoc



resnu



marfer

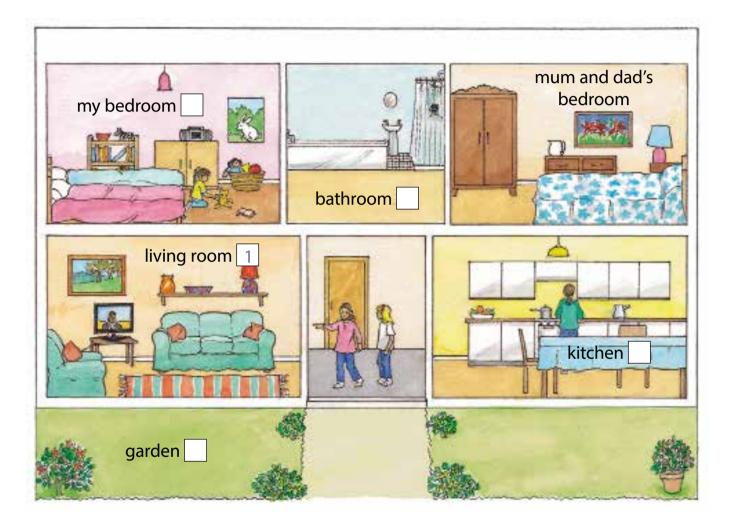


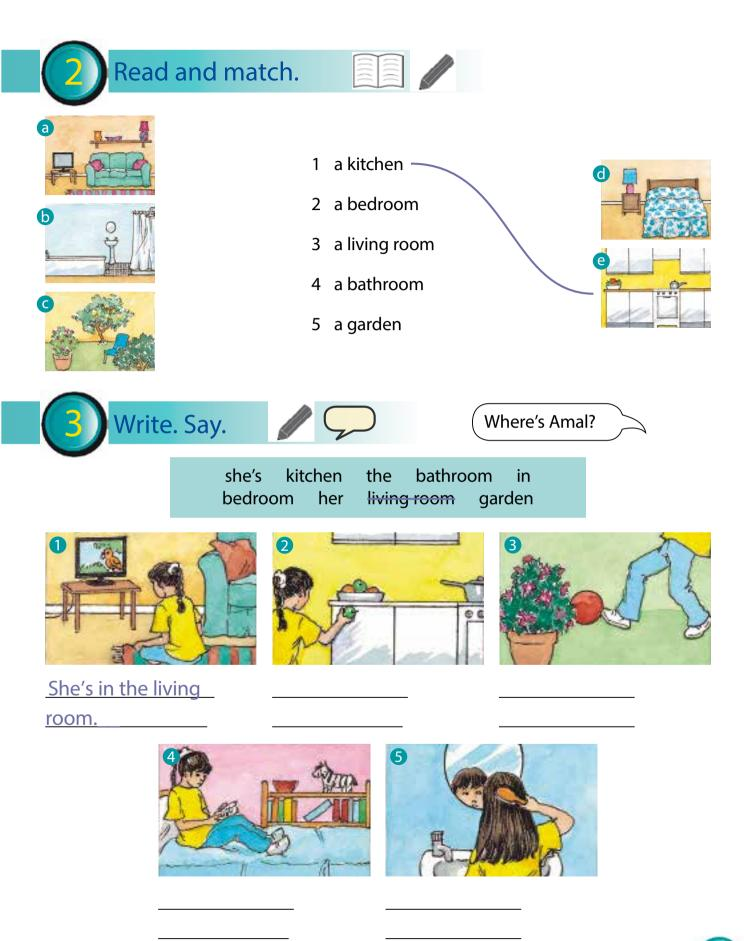
distten

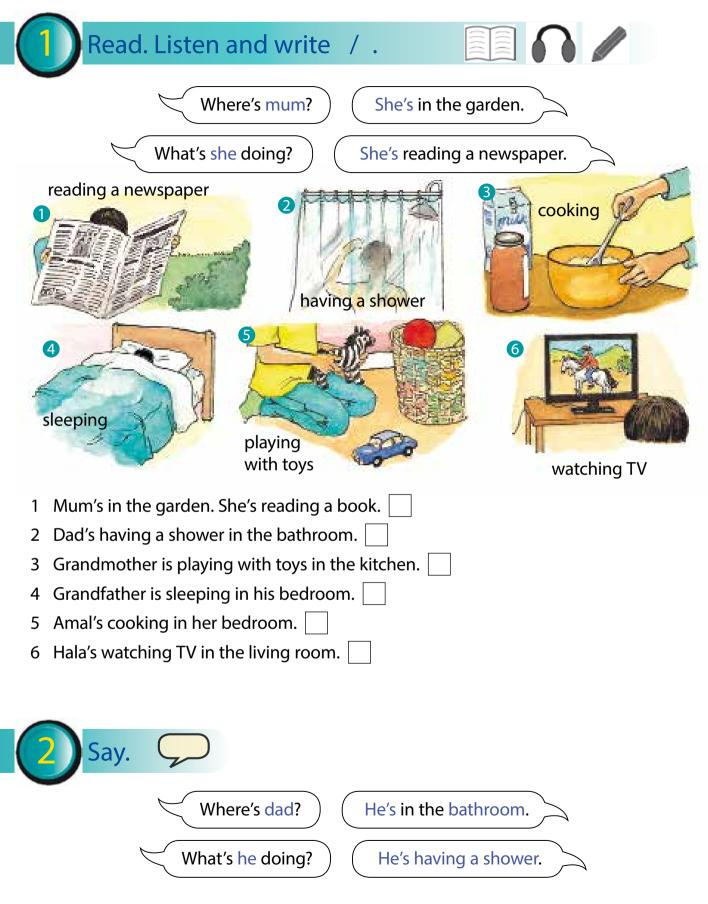


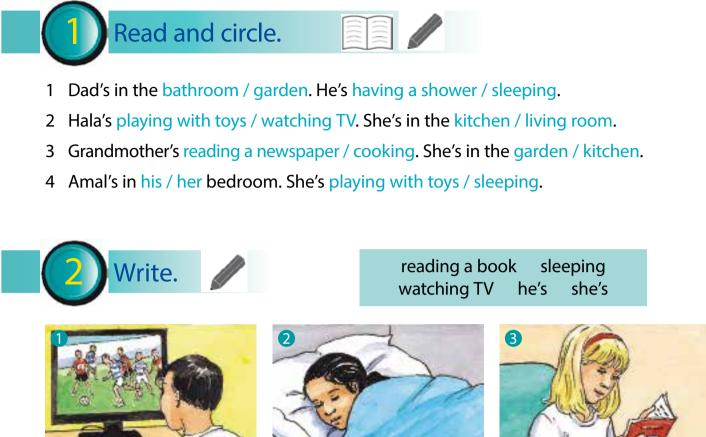
chatree













What are you doing? Lots of words and pictures! I'm ______. Here in the living room. What are you doing? Hear the water splashing!

l'm _____ Here in the bathroom. What are you doing? Balls and kites and yo-yos! I'm ______. Here in my bedroom.

What are you doing? Lovely chips and chicken! I'm _____ chips and chicken. Here in the kitchen.





- 1 The bag is in the <u>cupboard</u>.
- 2 The shoe is in the _____
- 3 The book is in the _____
- 4 The t-shirt is on the _____

 \cap

- 5 The pen is next to the _____
- 6 The ball is on the _____




	Read	anc	d write.		•		
			cupboard	bin she	lf drawer		
a		2 T 3 T	he sweater is ir he book is in th he toys are on t he socks are ur	ne the	 	d	
	Look	. Rea	ad and wri				
				nder on amp chair	next to drawer		
		can't	find my book.	lt's	the		
2	l can't f	ind m	ny t-shirt.	lt's	the		
3	l can't f	ind m	ny pen.	lt's	the		
4	l can't f	ind m	ny ball.	It's	the	·	







- 1 The shoes are under the bed.
- 2 The t-shirt is on the desk.
- 3 The bin is behind the desk.
- 4 Fiona's books aren't on the desk.
- 5 Tom finds a banana.



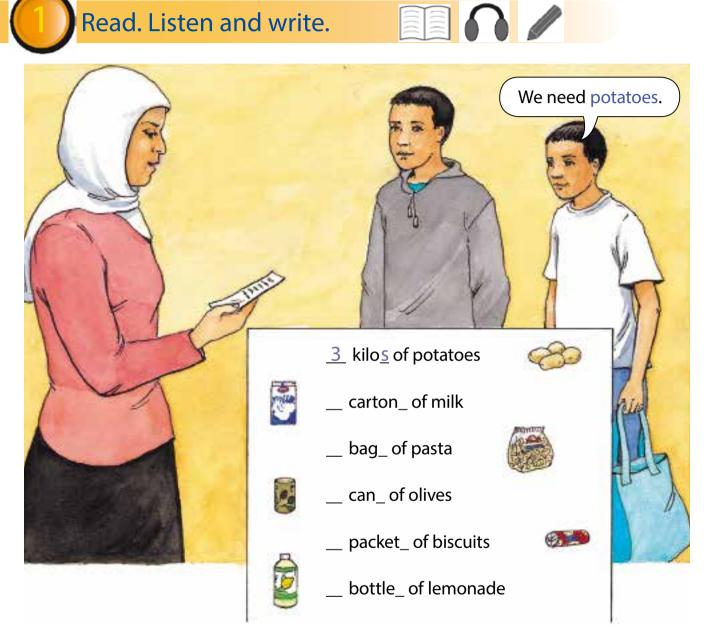
1	Hala is behind / in front of Fiona. d
2	The sweater is in / on the drawer.
3	The socks are under / in front of the bed.
4	The rabbit is in front of / behind the bin.
5	The boots are on / in the cupboard.
6	The desk is on / under the shelf.

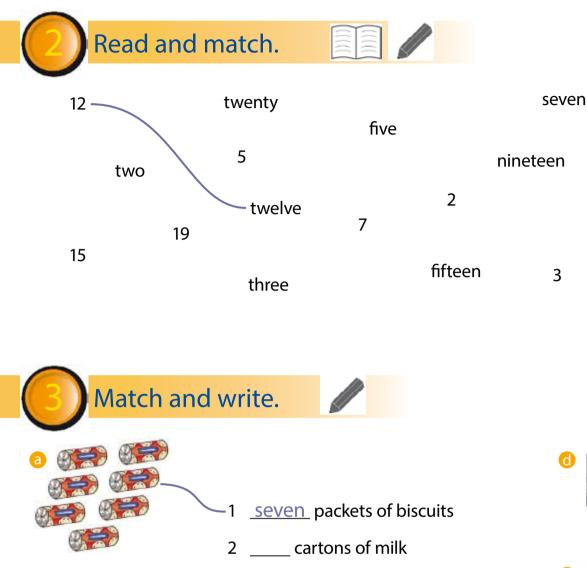
Period 3 Circle. Listen and check. 1 my/your bag her / his zebra her / his socks 4 6 my / our pencils their / your ball Write. his their her Miss Rana class 1 Walid – ball 2 car mum and dad – 3 Hamzah – ruler 4 grandfather – 5 _ newspaper 6 Hala and Amal hats 7 grandmother – shoes 8 Bilal and Ali – friends Nrite. 2 1 3 Is this your bag? No, it's her bag. Yes, it is.



Shopping list

Read. Listen and write.









- 3 _____ cans of olives
- 4 _____ kilos of potatoes
- 5 ____ bag of pasta
- 6 _____ bottles of lemonade

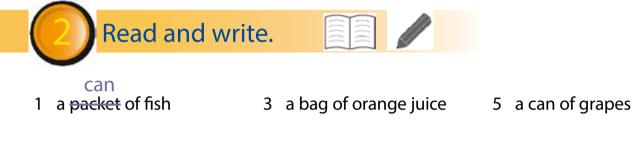


20

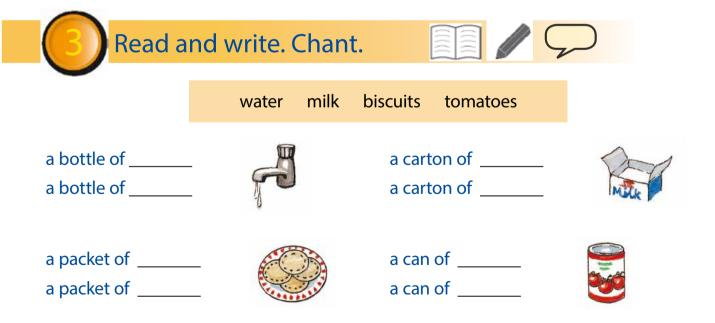


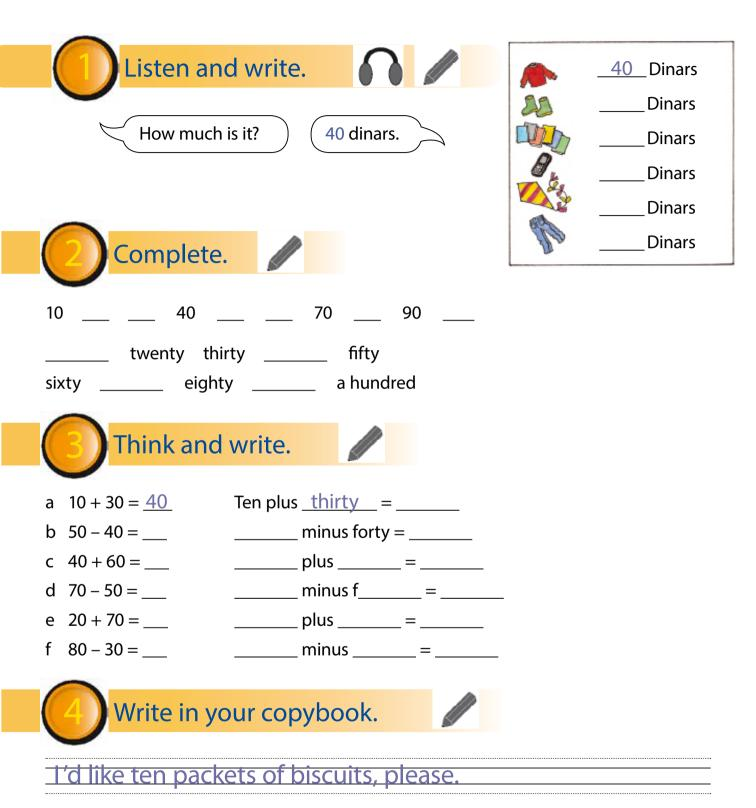






- 2 a bottle of apples
- 4 a kilo of water





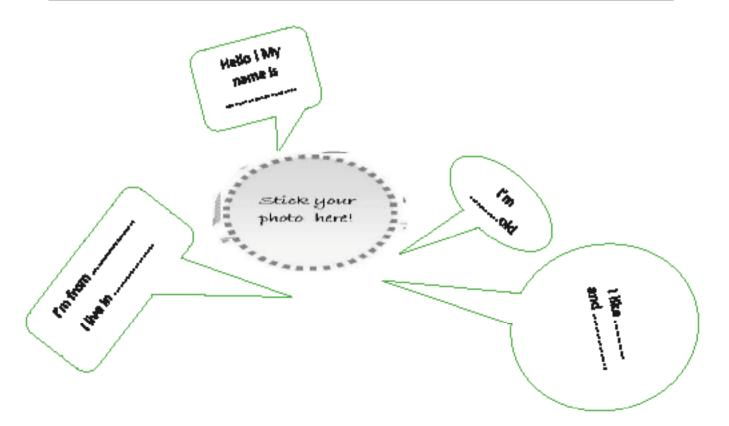
Revision worksheet Unit 1



A GUIDE FOR TALKING ABOUT AND DESCRIBING YOURSELF.




Name	Father's name	
Age	His job . (What does he do ?)	
Date of Birth	Mother's name	
Country { Where are you fram?)	Her Job. What does she do ?	
City { Where do you live ?)	Favourite hobby	
Brothers (How many brothers do you have?)	Favourite food	
Sisters (How many sisters do you have ?]		





Revision Worksheet Unit 2: Our house

- 1. Find the rooms in the grid
- 2. Number the pictures







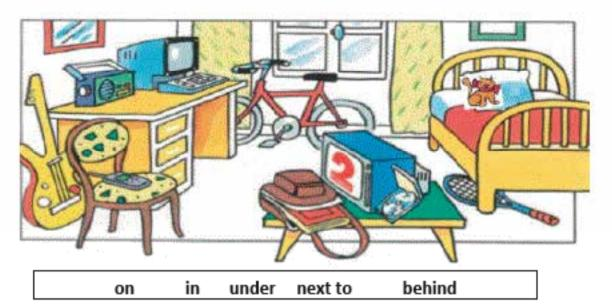


								-		
b	e	d	r	Ð	D	m	а	C	đ	1
Ŧ	g	h	Ĵ	k	I	m	æ	9	Ь	1
n	a	w	r	k	C	v	Ь	m	a	
Ŧ	h	t	У	i	e	t	y	u	t	
C	v	п	m	t	e	r	£	а	h	
b	m	п	q	£	z	×	Ь	п	r	
đ	h	r	t	h	C	Y	m	Ь	Ð	1
g	a	r	đ	e	п	Z	Ь	x	Ð	
1	i	v	i	n	9	R	Ð	D	m	





Revision worksheet unit : 3 LOST



Write :

- 1. The book is the bag.
- 2. The phone is the chair.
- 3. The dog isthe bed.
- 4. The CD is the T.V
- 5. The computer is the desk.
- 6. The radio is the computer.
- 7. The chair is the desk.
- 8. The guitarthe chair .
- 9. The bike isthe windo

10.The mirror isthe desk

Revision worksheet un	it 4. 4	Shopping List
Can kilo (es) carto	n bottle pac	ket bag
Write :		
Food	Containers	
a of olive oil		
4s of bananas		
aof eggs		
2s of pasta		
a of biscuits	A CONTRACT	
2of tomato paste		
Write :		
 How many kilos of bananas do 	we need? We ne	ed
2. How many bags of pasta do we	e need ?	
3. How many packets of biscuits d	lo we need ?	
4. How many bags of pasta do we	need ?	
5. How many bottles of olive oil d	o we need ?	

Class: 1+2+3 + 4 grade

School:-

Authentic Assessment Record – Rating Scale

Month :- ----- Assessment

Summarize info
(3 + 4) (3 + 4) (3 + 4) (3 + 4)

Rating key :- Excellent A + / Very Good A / Good B / Acceptable C / Poor D

Class: 1+2+3 + 4 grade

School:-

Authentic Assessment Record – Rating Scale

Month -:---- Assessment

Mode Pair/ (2 Describes any lem (2 Describes any lem Describes any lem					Speaking	Bu			Total
$\begin{array}{ c c c c c c c c c c c c c c c c c c c$	No	Name	Pair/ group work	Describes any item from poster correctly		Pronounce new Words correctly / intonation	Speaks in an organized manner	use body language	
2. 3.4 1.	Ļ.								
3. 4. 1	2.								
	ъ.								
$ \begin{array}{c ccccccccccccccccccccccccccccccccccc$	4.								
	5.								
7. 8. 9. <td< td=""><td>е.</td><td></td><td></td><td></td><td></td><td></td><td></td><td></td><td></td></td<>	е.								
8. 9. 9. 9. 10 10 10 11. 11. 1 1 11. 11. 1 1 11. 1.1 1 1 11. 1.1 1 1 1 11. 1.1 1 1 1 1 11. 1.1 1 1 1 1 1 11. 1.1 1	7.								
9. 10. 11. 12. 13. 14. 15. 15. 16. 17. 17. 18. 19. 11. 11. 11. 12. 13. 14.<	8.								
10. 11. 1	9.								
11. 13. 13. 13. 13. 13. 13. 13. 14. 15. 14. 14. 14. 15. 15. 14. 14. 14. 14. 16. 15. 14. 14. 14. 14. 14. 17. 13. 14. 14. 14. 14. 14. 14. 19. 14. 14. 14. 14. 14. 14. 14. 14. 19. 14. 1	10.								
13. 13. 13. 14. 14. 14. 15. 14. 16. 15. 16. 19. 17. 19. 18. 19. 19. 19. 19. 19. 19. 19. 19. 19. 19. 19. 19. 19. 19. 19. 19. 19. 19. 19. 19. 19. 19. 19. 19. 19.	11.								
$\begin{array}{c ccccccccccccccccccccccccccccccccccc$	12.								
$\begin{array}{c ccccccccccccccccccccccccccccccccccc$	13.								
15. 16. 16. 17. 17. 18. 19. 1	14.								
16. 17. 17. 18. 19. 19. 19. 19.	15.								
17. 18. 19.	16.								
18. 19.	17.								
19.	18.								
	19.								

Rating key:-Excellent A + / Very Good A / Good B /Acceptable C /Poor D

Class: 1+2+3 + 4 grade

School:-

Authentic Assessment Record – Rating Scale

Month -: ------ Assessment

Spell & bunctuate controttate controt					Writing	8			Total
		Раде	Spell & punctuate correctly (3 + 4)	Write well structured sentences (3 + 4)	Write neatly	For grade 1&2: directionality	For grades 1&2: Shaping letters on 4 lines	Teacher Comments	
	•								
	÷								
	<i></i>								
_									

Rating key :- Excellent A + / Very Good A / Good B / Acceptable C / Poor D

-																						
	Total																					
t		Teacher comments																				
Assessment		distinguishes between the letter sound and name																				
	Listening	Listen attentively																				
		Listen & do\point\write																				
		Listen & answer																				
ool:-		Name																				
School:-			No	1.	2.	3.	4.	5.	6.	7.	8.	9.	10.	11.	12.	13.	14.	15.	16.	17.	18.	19.

Rating Scale :- Excellent A + / Very Good A / Good B / Acceptable C / Poor D

Class: 1+2+3 + 4 grade

Authentic Assessment Record – Rating Scale