

State of Palestine Ministry of Education & Higher Education

# English Palestine

### STUDENT'S BOOK & WORKBOOK 2A

#### **Authorship & Curriculum Supervisory Committee**

Mr Ali Manassra (General Supervision)
Mr Othman Diab Amer (Coordinator)
Mrs Reem Ayoush
Dr Samir M Rammal
Dr Hazem Y Najjar
Ms Fatimah Easa Qassem
Mr Omar Abdullah Sabbah
Mr Imad Abdullah Jbour
Mr Hassan Kharableyeh
Ms Rula Naji Khalil
Ms Sana Abed Wazwaz
Ms Tharwat Shukri
Mr Mohammad Nassar

Ministry of Education
Ministry of Education
Ministry of Education
Birzeit University
Bethlehem University
Ministry of Education

#### **Authorship Supervisory Committee (original edition)**

Dr Hazem Y Najjar (Head)
Dr Salem Aweiss
Dr Omar Abu Al-Hummos
Mr Othman Diab Amer (Rapporteur)

Bethlehem University
Birzeit University
Al-Quds University
Ministry of Education

#### English Language Curriculum Team (original edition)

Dr Hazem Y Najjar Bethlehem University Dr Salem Aweiss Birzeit University Dr Omar Abu Al-Hummos Al-Quds University Dr Odeh J Odeh Al-Najah University Hebron University Dr Samir M Rammal Gaza Islamic University Dr Nazmi Al-Masri Ms I'tidal Abu Hamdiyah Ministry of Education Ministry of Education Ms Majedah Dajani Mr Imad Jabir Hebron University Mr Suhail Murtaja Ministry of Education Mr Othman Diab Amer (Rapporteur) Ministry of Education

#### **Contents**

Unit and contexts	Language	page
Hi, I'm     Saying your name and age     Finding out about other     people	What's your name? <b>My name's/I'm</b> Salwa. How old are you? <b>I'm</b> eight (too). How old is he/she? <b>He's/She's</b> seven. Who's that boy/girl? <b>That's</b> Sami/Tala.	4
	Review: numbers 1–10	
In the kitchen     Talking about food likes     Using numbers	kunafeh, rice, meat, fish, chicken, salad, ice cream, chocolate 11, 12, 13 What does he/she like? <b>He/She likes</b> meat and rice.	10
	Review: numbers 1–10, other food vocabulary	
3 In the garden  - Talking about things in the	bee, butterfly, bird, flower, tree 14, 15, 16	16
garden	A bird has two legs. It has two legs.	
<ul><li>Using numbers</li></ul>	Review: numbers 1-10, three birds	
4 My body  - Talking about parts of the body  - Using numbers	ear, eye, hair, shoulder 17, 18, 19, 20 I/You/We have hair. He/She has a nose. Open/Close your mouth. Touch your hair.	22
	Review: numbers 1–10, other parts of the body	
5 Revision	Revision of the language in Units 1-4	28
6 Jump!  — Giving and following instructions	jump, hop, clap, open, close, come here, go there, be quiet  Don't sit down.	34
	Review: stand up, sit down, other parts of the body	
7 My home - Talking about things in your	telephone, sofa, computer, rug, TV The bus is <b>on/in/under</b> the box.	40
living room — Saying where things are	Review: numbers 1–10, items in a house	
My town     Talking about your town     Saying where places are	mosque, church, shop, school, park, playground, house The house is <b>next to</b> the mosque. The park is <b>between</b> the church <b>and</b> the school. <b>at</b> the playground/ <b>at</b> my house	46
9 Revision	Revision of the language in Units 6-8	52
Picture dictionary		58
The alphabet		62

- Listen and find.
- Listen and say. 🞧 💆







- Listen and say. 🞧 🤛

1 2 3 4 5 6 7 8 9 10





My name's A\_m\_ir.





I'm Ta\_\_\_a.



I'm Sal\_\_\_a.



My name's S\_\_\_mi.



1 2 3 4 5 6 7 8 9 10



\_\_ 9 \_\_ 7 6 \_\_ 3 \_\_ I

#### Unit 1 Period 3



# 2 Listen and say. 🎧 🗩

How old is Adam?

He's eight.




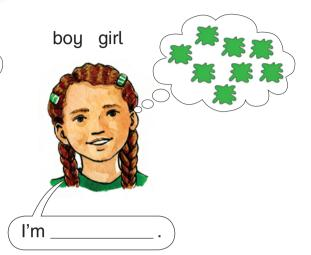



How old is Haifa?


She's seven.

## Circle and write.









He's \_\_\_\_\_.

She's \_\_\_\_\_.


# Circle. 🥒

- 1 a a A a 2 C c c c 3 A A A C 4 c a c c
- 5 C C A C
  6 A a A A
  7 c a a a
  8 C C C c

#### Unit 1 Period 5









Who's that boy / girl?

That's ...







How old is he / she?

He's / She's ...







Draw and write	. Circle. girl boy
This is me.	This is my friend.
My name's	His / Her name's
I'm a	He's / She's a
l'm	He's / She's
a A a A	
c C c C	
ACAA	
Play.	
	age to ask other people their name and age

to ask who people are

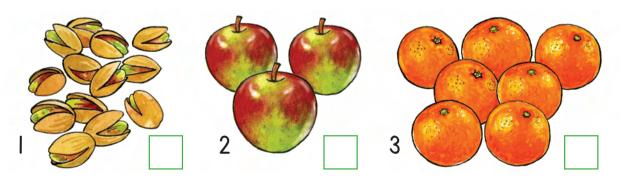
unir 2

## In the kitchen

Period 1



- 3 Listen and say.  $\bigcirc$
- Count and write.



10 / II I2 I3 E O

## Trace and say.



## 1 2 3 4 5 6 7 8 9 10 11 12 13

### Read and match.













- 2 I like kunafeh.
- 3 I like meat.
- 4 I like salad.
- 5 I like fish.
- I like rice. 6







## Match.

- E 1  $\alpha$ 
  - С
  - e

- 2 C
  - 0
  - α
  - e

#### Unit 2 Period 3

## Listen and say. $\bigcap$



What does Zaid like?



He likes chocolate.

What does Jamila like?



She likes ice cream.

#### Listen and say. $\bigcap$







Sami



Jamila



Zaid



Tala



What does ... like?

He / She likes ...



He / She likes ...

#### nuts ice cream melon chocolate kunafeh























rice oranges ice cream dates olives apples chicken kunafeh

























#### Unit 2 Period 5

## Listen and say.













What does Sami like?

He likes ice cream and chocolate.



















She likes chicken and salad.

I like ... and ...

Count and write.
00000000000000
nuts dates olives
2 Trace and write.
e E e E
0000
EOEO
8) Play. 🐬



# In the garden

Period 1

Listen and find.





Listen and say.





Listen and say.  $\bigcap$ 



12 13 14 15 16

Count and write.








Trace and say.

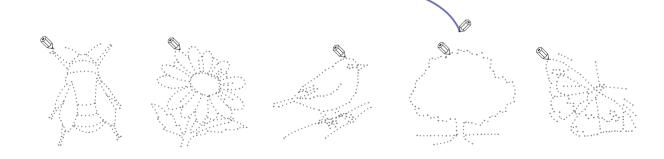


11 12 13 14 15 16

#### Trace and match. Say. 🥢 😓








## Listen and circle.

- 15 14 a
- 6 16 7 b

14 16 15 С 12 10 d

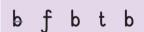
























1 lion

2 bird

3 bee



### Trace and write. Say.




- 1 A lion has \_\_\_ legs.
- 2 A bird has \_\_\_\_legs.
- 3 A bee has \_\_\_ legs.

# Circle.

- D d d 1
- g g g G2
- 3 Q q, q, q,
- 5
- 7

# Listen and write. 🦳 🥢



- Listen and clap.
- Listen and chant.

I like bees. What do you like?

Count and write. Say. 🥒 🗩
+
$+$ $=$ $\Box$ birds
$\begin{array}{c ccccccccccccccccccccccccccccccccccc$
Trace and write.
d D d D
g G g G
q.QqQ
Play.

# My body

Period 1





- Listen and say.
- Control Listen and say. Control
  - 11 | 12 | 13 | 14 | 15 | 16 | 17 | 18 | 19 | 20
- Count and write. 🥒









/ 17 18 19 20 ILT

Trace and say.



11 12 13 14 15 16 17 18 19 20

Trace and match. Say. 🥒 🖵



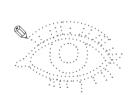
















ear

hair

eye

shoulders

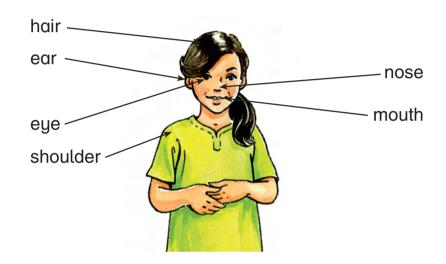
#### Unit 4 Period 3



Open your eyes.

Close your eyes.

# Listen and say.



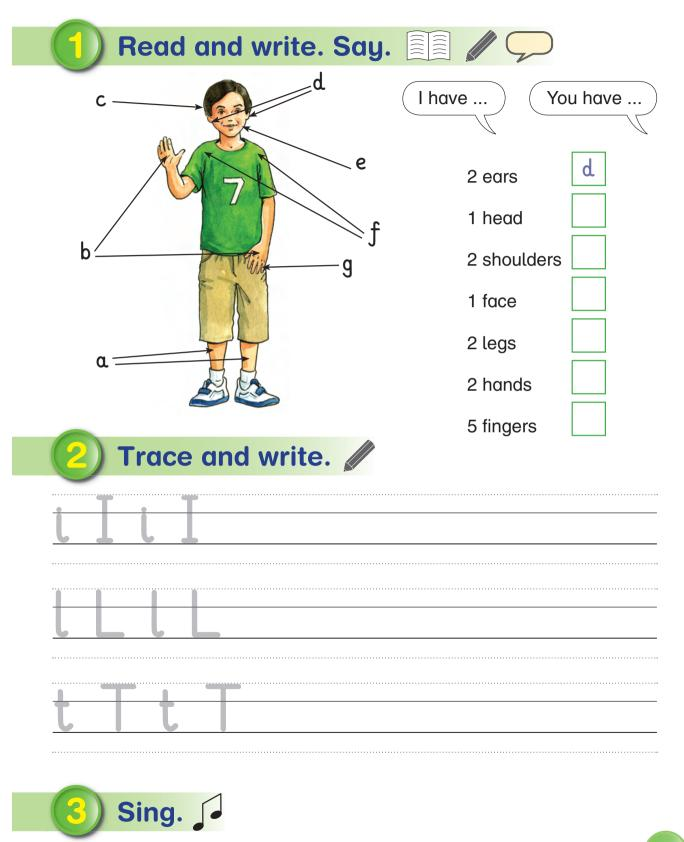
Match.

acdegiloqt ACDEGILOQT

CEAILDTGOQ dgcaqoeitl



You have a nose.



#### Unit 4 Period 5

- Listen and clap.
- Listen and chant.



- Say. 💭
  - Listen and say. 🎧 💭



Say. 🤝







# Read and circle.



She has 2 ears / mouths. He has 2 noses / eyes. He has hair / 1 shoulder.



He / She has 1 head. He / She has 1 face. He / We have hair.





## Revision

Period 1








Listen and say.  $\bigcirc$ 















How many trees?







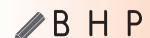












## Complete and say.



12\_4\_6\_8\_10\_\_13 14\_\_16\_18\_20 1 \_ 3 \_ \_ \_ 7 \_ 9 \_ \_ 12 \_ \_ 15 \_ \_ 18 \_ \_ \_ \_\_ 2 \_\_ 4 \_\_ 6 \_\_ \_ \_ \_ 10 \_\_ 12 \_\_ 14 \_\_ 16 \_\_ \_ 19 20

# Circle.

- В b 1
- Н h h h 2
- 3 p p
- d d d D 4

- В 5
- P P 6
- Ī 7
- Н Н Α Н 8

#### Write. Say. //



fnshhml



\_h\_air



eg



inger



oulders



ose



outh

# Listen and find.



# Listen and write.







(3)	Look.	Count	and	write.
		OGGIIC	aiia	********

_	
(-)	(-)

A.
K//

LOOK.	Count	ana	write.	S

kunafeh	boys	bees	flowers	



#### Trace and copy.





What's your name?



## Draw and trace. Copy.





How old are you?



	_	
Trace		
IRACO	ana	MILLO


D	В	D	D

Ì			
	П	n	П

#### Unit 5 Period 3



# 2 Listen and say. 🎧 🗩







What does Sami like?

He likes ...

She likes ...

What do you like?

I like ...

# Write and match. / j ch c f w r t a o









3 \_ater



e



\_range

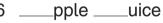
ea

\_ice









offee















chocolate chicken ice cream salad olives dates He She





She likes chicken and













# Jump!






Listen and do.



Say and do. 🗩









1	Open your hands.	е	
2	Sit down.		
3	Jump.		
4	Нор.		
5	Close your hands.		
6	Clap.		

α		b	
С		d	
е	min	f	

# Pind and circle. 🔓 🥒

M M Ν M Ν R M RΝ Ν M R R NN R R M R M R

# Say and do. 🤛



Stand up.
















# Listen and say. 🎧 💭











open <del>go there</del> close hop come here jump







3










m M m M
n N n N
r R r R



## Listen and find.



#### Listen and say. $\bigcap$

































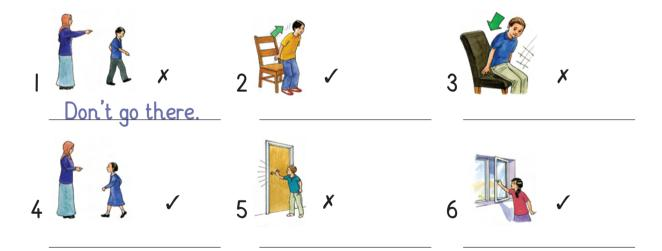




# Write. Say. 1 Hop. 2 Don't jump. 3 Clap. b X 4 Don't come here. c X 6 Don't close. f X 7



Don't open the window come here sit down go there stand up close the door





In Unit 6 children learned: to give and follow instructions to give and follow negative instructions



#### My home

Period 1

- Listen and find.







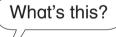




Trace and match. Say. 🥒 🦕















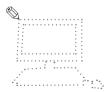


















02 546 7857

02 457 6437



**02** 786 9532

02 139 2827



What can you see?

I can see ...



# Look. Count and write. 🗟 🖟






























#### Unit 7 Period 3





Where's the telephone?

It's on the sofa.





Where's the computer?

It's on the table.



















#### telephone rug sofa table computer

- The book is on the  $\underline{sofa}$ . 1
- d
- The \_\_\_\_\_ is under the table. 2
- The \_\_\_\_\_ is under the TV. 3
- The \_\_\_\_\_ is in the bag. 4
- 5 The \_\_\_\_\_ is on the table.











#### Circle.

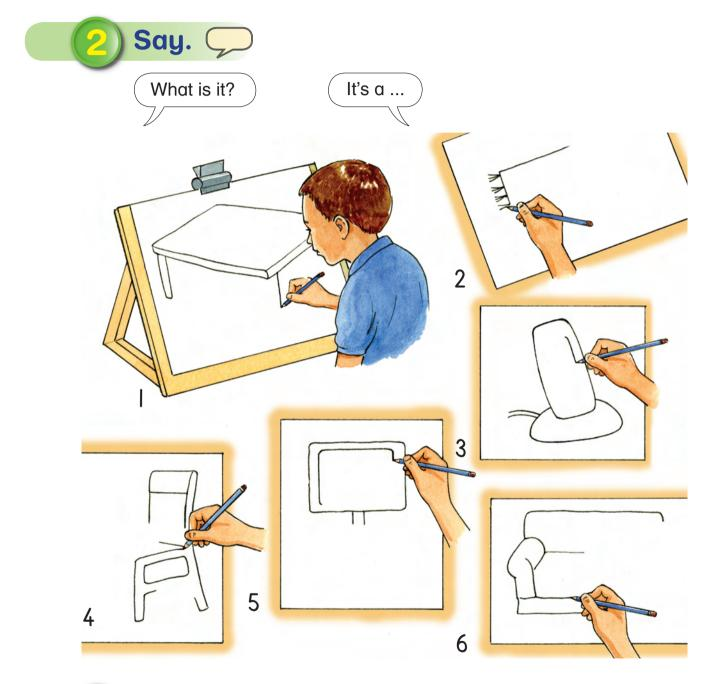
- J 1 u u u U
- 3
- J

- Τ 5
- N M M M
- В
- U



#### Unit 7 Period 5










under in on

bed bag table




the



\_\_\_\_\_ the \_\_\_\_



\_\_\_\_\_ the \_\_\_\_





In Unit 7 children learned: to talk about things in the living room to ask and say where things are using prepositions



## My town








Listen and say.  $\bigcap$ 






























ch p h p sh m







\_\_osque



\_\_\_ouse



\_\_\_layground



\_\_\_ор




\_\_urch

# Pind and circle. 🗟 🖟

#### Unit 8 Period 3



## 2 Listen and say. 🎧 💭





Where's the playground?

It's next to the shop.







mosque playground house park school church next to between



The playground is <u>between</u> the <u>mosque</u> and the \_\_\_\_\_.



The shop is \_\_\_\_\_ the \_\_\_\_\_ .



The church is \_\_\_\_\_ the \_\_\_\_\_ .



The mosque is \_\_\_\_\_ the \_\_\_\_ and the \_\_\_\_\_.

2	Trace	and	write.	

V V		V	W	V			
 						 	······································
 						 	······
<b>W</b>	VV	$\times$ $\rangle$	X		X		

#### Unit 8 Period 5



### 2 Listen and say. 🎧 🤝

Where's Sami?





























Where's Jamila?

At school.

#### 4 Read and say.





Where's Sami?

He's at the shop.

Sami – shop

Tala – playground

Dad – park

Mum - house

# Write. Say. 🥒

school playground church shop park house













She's at the park. He's \_\_\_\_.

She's \_\_\_\_













He's \_\_\_\_\_.

She's \_\_\_\_\_\_ . He's \_\_\_\_\_



on next to in at between under









at

1	

5	
5	

6	



In Unit 8 children learned: to talk about their town to extend their use of prepositions



#### Revision

Period 1



#### Listen and write.


































Listen and write.







Listen and do.



**FKSZ** 

#### Read and write.







1 Come nere

2



3 Touch your nose.

Open your eyes.



4 Close your eyes.



5 Go there.



6 Touch your ears.













## Write.

#### Hello my 8 I'm name old

- 1 Hello, I'm Adam.
- 2 What's your \_\_\_\_\_?
- 3 Hi, \_\_\_\_\_ name's Amir.
- 4 How \_\_\_\_\_ are you?
- 5 \_\_\_\_\_\_8.
- 6 I'm \_\_\_\_\_ too.













Where's the computer?

It's on the table.



#### Complete and say. 🛭



1 \_\_\_ 4 5 6 \_\_\_ 9 10

\_\_\_\_ 12 13 \_\_\_\_ 16 \_\_\_ 18 \_\_\_ 20

#### Match and say.



Where's ... ?

5

6



the shop



the book

2

3



the butterfly

under the telephone
at the playground
in the bag
next to the park
on the rug

between the chicken and the salad



the telephone



the bread



Sami

#### Circle.



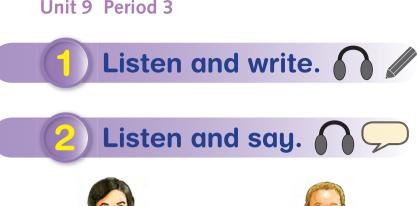
3 s s S s

4 z z z Z

5 B P P P

6 S Z S S

8 D O D D





































Where's Sami?

He's at the shop.



a b c d e \_ g \_ \_ \_ \_ o \_ q, \_ \_ \_ \_ \_ A B \_ \_ \_ F \_ H I \_ K \_ M N \_ P \_ R S \_ U V \_ X Y Z



Write. Say.

I have ...

\_\_\_\_\_ eyes. \_\_\_\_ nose.

She has

\_\_\_\_legs.

\_\_\_\_\_ fingers.



He has

\_\_\_\_ mouth.

\_\_\_\_ shoulders. hands.

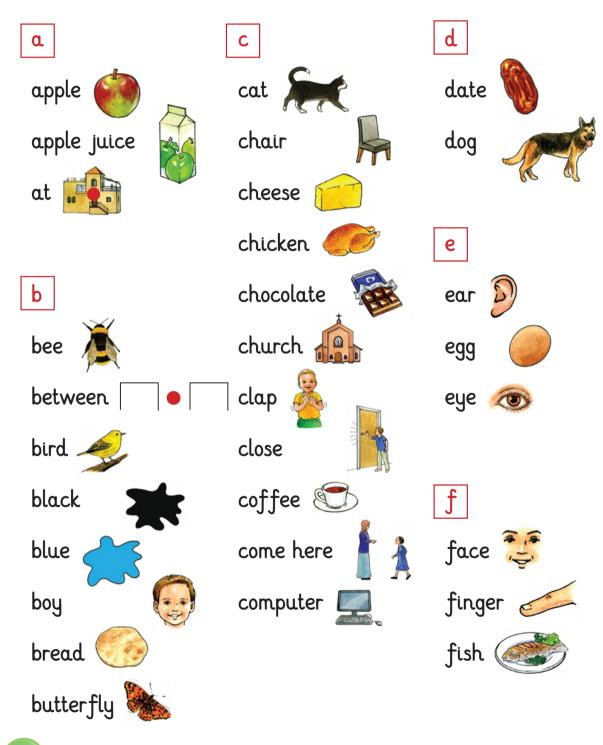
head.

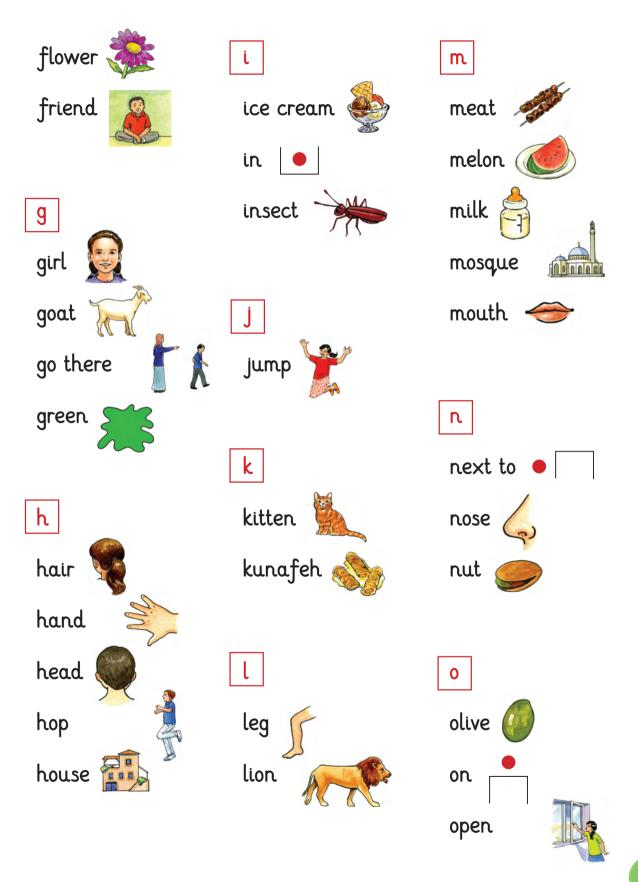


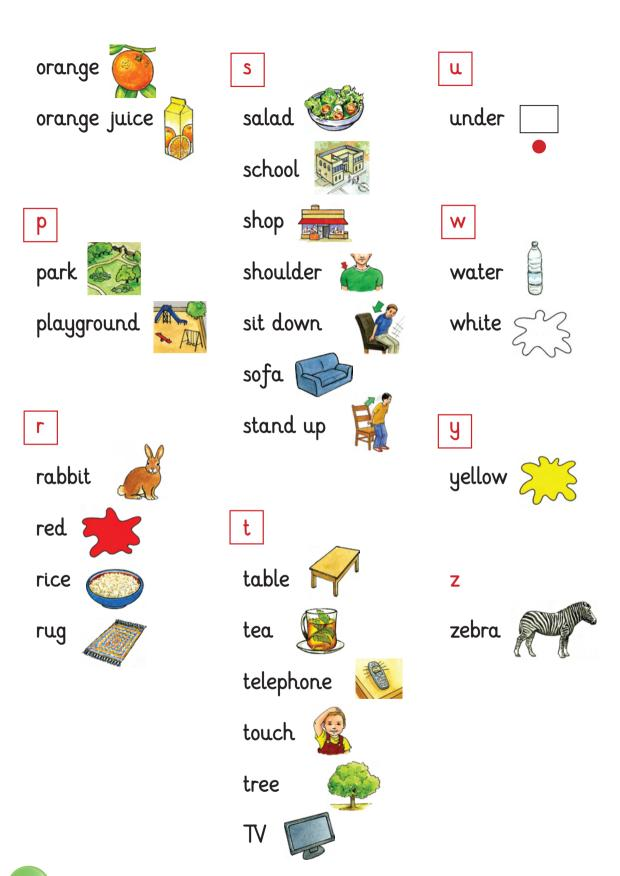
f	Ff	
J	J	
K	KkK	
	0	
S	2 2 2	
		7
7	7 /	

In Unit 9 children revised the language learned in Units 6–8

## Picture dictionary

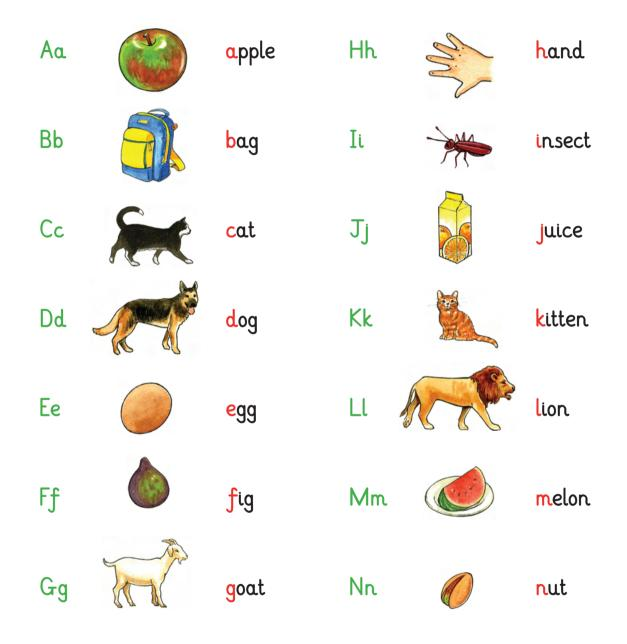







7 seven	14 fourteen
8 eight	15 fifteen
9 nine	16 sixteen
10 ten	17 seventeen
00000	
II eleven	18 eighteen
00000	
12 twelve	19 nineteen
0000	
13 thirteen	20 twenty
0000	
	00000
	8 eight  9 nine  10 ten  12 twelve  13 thirteen

## The alphabet



# abcdefghijklm



# nopąrstuvwxyz

Macmillan Education Between Towns Road, Oxford OX4 3PP A division of Macmillan Publishers Limited Companies and representatives throughout the world

ISBN 978-0-2304-1362-7

Text © Wendy Arnold 2011 Design and illustration © Macmillan Publishers Limited 2011

First published 2011

All rights reserved; no part of this publication may be reproduced, stored in a retrieval system, transmitted in any form, or by any means, electronic, mechanical, photocopying, recording, or otherwise, without the prior written permission of the publishers.

Designed by Melissa Swan Illustrated by Ruth Palmer Cover design by Macmillan Publishers Limited 2011 Cover illustration by Ruth Palmer

Publishing management by Hyphen S.A.

Authors' acknowledgements

The author would like to thank her wonderfully patient project manager, Tracy Traynor, and the publishing team at Macmillan, as well as all the committee in Palestine who have tirelessly given their time to this project.

The authors and publishers would like to thank the following for permission to reproduce their photographs:

Alamy/Mia Caruana p10;

Getty Images/David Silverman p4.

Printed and bound in Palestine by AR Hijjawi & Sons

2016 2015 2014 2013 2012 2011 10 9 8 7 6 5 4 3 2 1